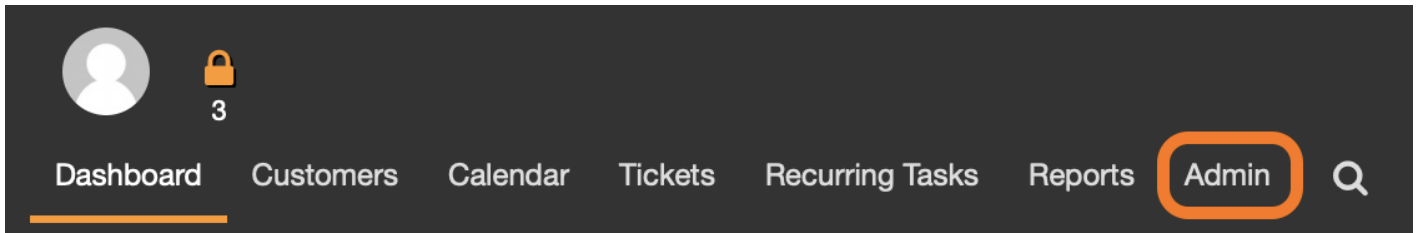


OTRS package installation

Please make sure that the Intalio Router package is already installed in your system before proceeding further!

To install the package, login to your OTRS system and open the *Admin / Overview* page.



Find the Package Manager.

You can use the **Filter for Items** field to narrow down visible options.

Filter for Items

package

Favorites

Kontrakty

Package Manager

SQL Box


System Configuration

System Log

Szczegóły usług


You can add favorites by moving your cursor over items on the right side and clicking the star icon.

Links



View the admin manual on Github


Administration



Package Manager

Update and extend your system with ...

In the **Actions** block on the left, click *Choose file*, upload the **opm** file and click *Install Package*.




Package Manager

Actions


Wybierz plik

Brak zaznaczonych plików




Install Package

OTRS Freebie Features



Update repository information



Update all installed packages

If you see a notification about an unverified package, click Continue to proceed with the

installation.

If the installation was successful, you should see a welcome message on the screen.

Revision #3

Created Tue, Aug 4, 2020 11:31 AM by [editor](#)

Updated Tue, Aug 4, 2020 11:45 AM by [editor](#)